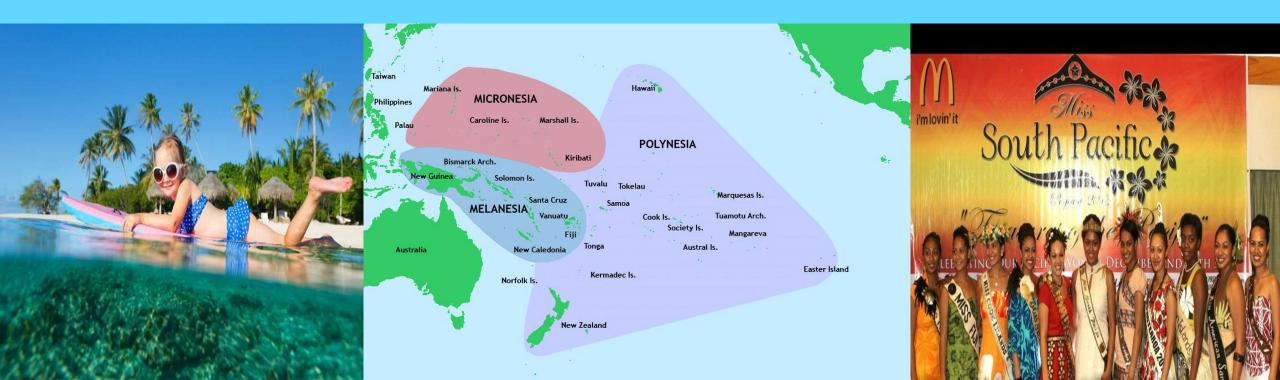
SDG implementation and reporting at national, regional, global and thematic levels for the Pacific Island Countries.

The 6th IAEG-SDG Meeting

Mahana, Bahrain

11th – 14th November 2017



Strong regional & international Pacific political ownership & leadership

Sept 2015 Pacific Leaders Forum, Papua New Guinea



PIFS + CROP + UN agencies

to lead Pacific coordination

(CROP SDWG & *Pacific SDGTF & Reference Group*) to deliver on:

WHAT

- <u>Commitment to SDGs</u> Implementation (unfinished MDGs)
- National & Regional SDGs /SAMOA Pathway contextualization (including <u>regional indicators</u>)
- Integrated process of follow up & review over next 15 years
- Support Implementation

HOW

- Country driven
- Consultative & inclusive processes
- Integrated reporting of SDGs, SAMOA Pathway and FPR
- Use existing national & regional mechanisms
- Reduce the reporting burden on countries

Pacific SDGs Roadmap By Sept 2016 & Sept 2017 @ Pacific Islands Forum Leaders Meeting in Pohnpei & Apia

Pacific Island Countries CAPACITY ISSUES

Complexity of Planning, Implementation & Reporting at regional & country levels



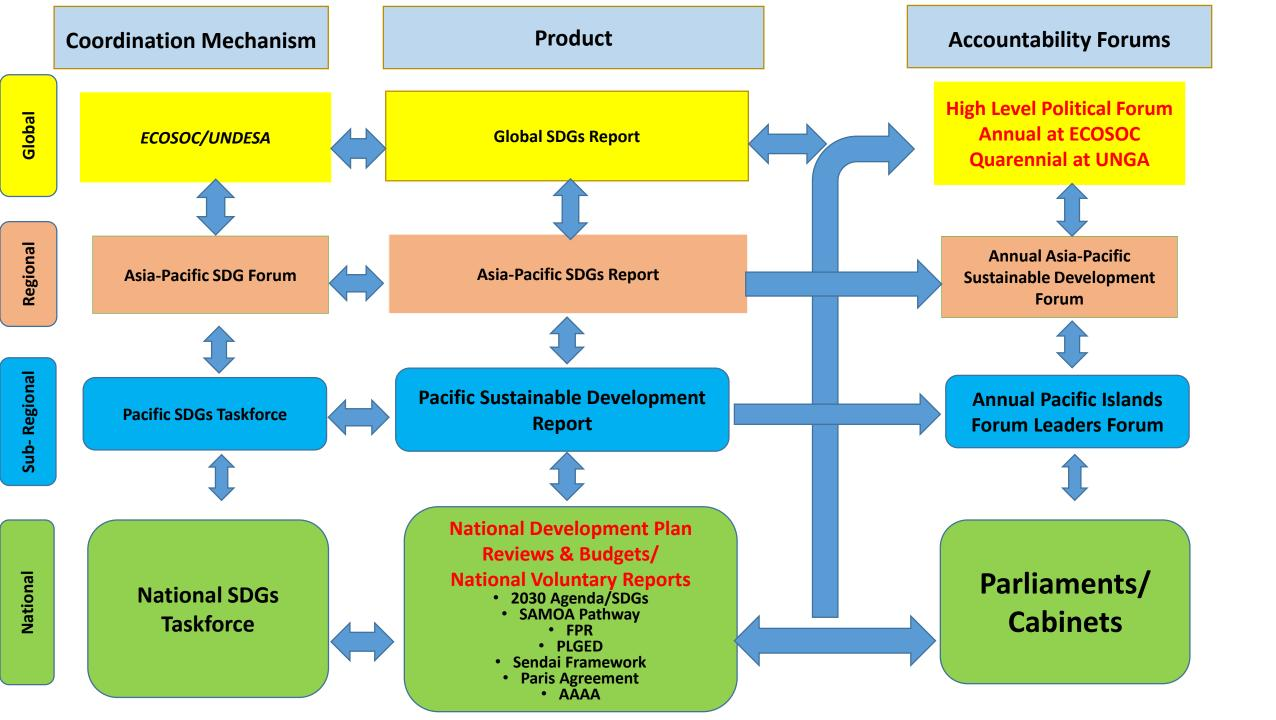
Declaration/2030 Agenda Mauritius Strategy Global Implementation/ Declarations **SAMOA** Pathway Monterey Consensus/ Paris Declaration/GPEDC **CEDAW** International Conventions **CITES**

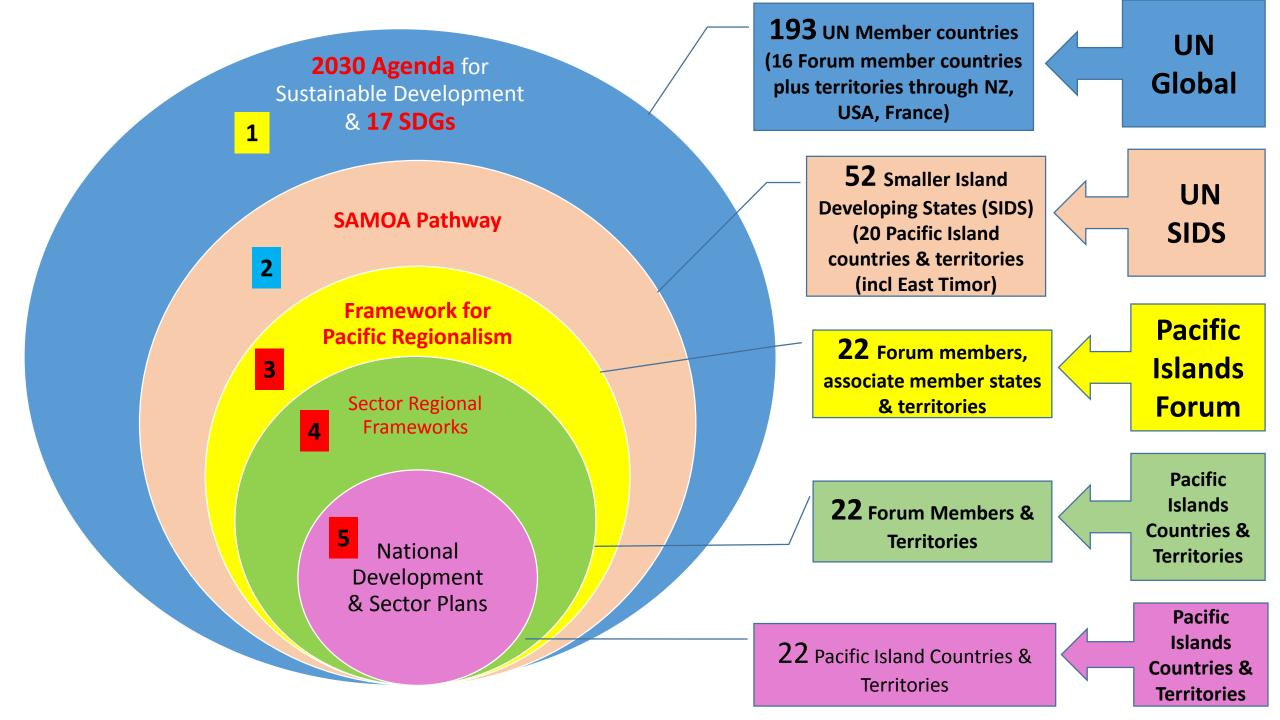
Pacific Leaders Gender Equality Declaration

Forum Compact

Climate Change **Regional Framework**

Regional Frameworks Reporting





Alignment of National, Regional and Global Reporting

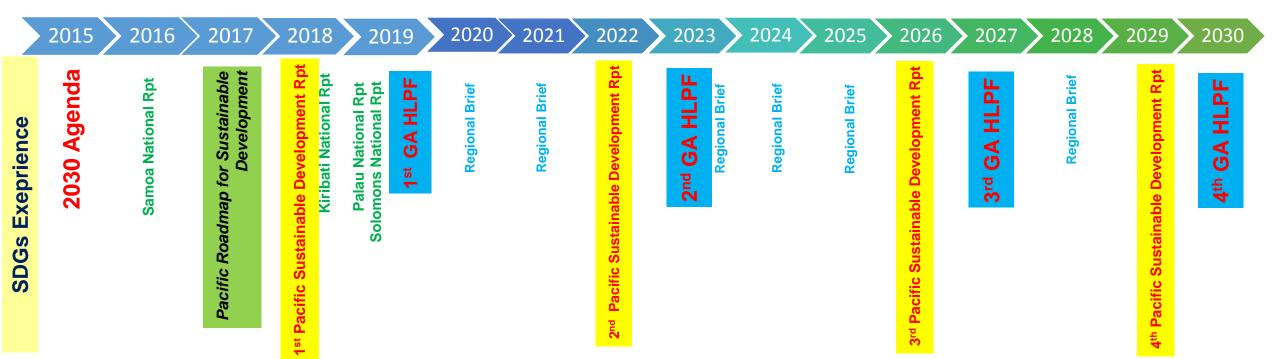
Countries are encouraged to:

- align scheduling of their National Voluntary Reviews on SDGs to the HLPF with their national plan reviews to reduce reporting; and
- consider a peer review of their National Voluntary reports on SDGs similar to the Forum Compact review process but

A four-yearly Pacific Report on Sustainable Development to Pacific Leaders. Consolidates reporting against the 2030 Agenda/SDGs, SAMOA Pathway, the FPR and the Pacific Leaders Gender Equality Declaration (PLGED);

- informed by and complement national reporting, and bring together reporting on global commitments and processes, including: the PLGED, the Paris Agreement on Climate Change, AAAA on Financing for Development, the Sendai Framework for Disaster Risk Reduction, and the Global Partnership for Effective Development Cooperation.
- Will replace previous Forum Compact parallel reports on the MDGs and development effectiveness;

The Pacific's report will feed into the global and Asia-Pacific regional themes and processes.



Draft list of Pacific Sustainable Development Indicators

SDG	Global # of SDGs indicators	# of selected Pacific SD indicators	Proportion of the Goal	# with Baselines across 50% of FICs	# measureable but no baselines or not well collected
SDG1 No Poverty	12	5	42%	2	1
SDG2 Zero Hunger	14	7	50%	3	0
SDG3 Good Health & Wellbeing	26	16	62%	10	5
SDG4 Quality Education	11	8	73%	0	5
SDG5 Gender Equality	14	11	79%	4	3
SDG6 Clean Water & Sanitation	11	3	27%	1	1
SDG7 Affordable & Clean Energy	6	4	67%	1	1
SDG8 Decent work & Economic Growth	17	9	53%	5	2
SDG9 Industry, Innovation& Infrastructure	12	3	25%	2	1
SDG10 Reduced Inequalities	11	7	64%	1	1
SDG11 Sustainable Cities and Communities	15	5	33%	1	3
SDG12 Responsible Consumption & Production	13	4	31%	1	1
SDG13 Climate Action	7	5	71%	0	1
SDG14 Life Below Water	10	9	90%	1	0
SDG15 Life on Land	14	6	43%	4	2
SDG16 Peace, Justice & Strong Institutions	23	7	30%	0	4
SDG17 Partnerships for the Goals	25	18	72%	9	5
Pacific Proxies		5		3	1
	241	132	55%	48	37



Thank You for Listening







